USB Type-C Tester

8761 NAC

Features

- 4-wire measurement Cond. Resistance 1mO-52O
- Test pin 64/128
- Number of test file up to 500 sets
- Using fixture FX-000C21/FX000C22
- Automatically identify the normal or reverse plugin of wire or
- The measurement items: Open/Short, Conductance, Components, AC Hipot, DC insulation/Hipot, Quick conductance, Intermittence O/S, and Quick Intermittence open circuit.
- Multiple DUT test-4 (standard)/ expand 14 (option)
- USB Host storages setting files and can update firmware
- Support bar code scan and print function
- External current expand box for wire buck measurement

Application

All kinds of wires, connectors and combined products of connectors





(€ RS-232 🗹 Remote 🖸 USB Host 🗹 Print 🖸

Accessories / Fixtures

Standard

- Power Cord
- FX-000C16
- FX-000C21
- FX-000C22
- AK-8600F2
- Probe

Optional

- PC link software
- Remote control cable
- KB-8750K1
- F874001
- FX-000C15
- FX-000C17
- FX-000C18
- Networking Fixture
- D-Sub foot switch (F760001)
- Printer

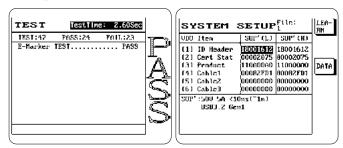
Key Features

USB Type-C Test Solution (Option FX-000C28)

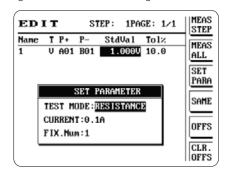


FX-000C28 2-in-1 Current Expand Box

- · Voltage Drop Test (5A)
- E-Marker's VDO Data Test

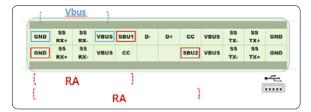



Learning test the USB Type-C E-Marker IC's code Reading E-Marker's VDO Data using the FX-000C28.



Measure voltage difference and inner resistance (FX-000C28) Voltage difference and Resistance is the important figures for the quality.

E-mark IC of USB Type-c







NAC model can measure short circuit and on-resistance, also can measure Emark IC, the resistance $1K\Omega$ -Ra, the forward and reverse bias of the diode, the bypass of the TxRx signal line to Gnd, and other calibration capacitors (this equivalent capacitance will vary depending on the length of the line) and the Vbus filter capacitor to Gnd.

Specification

Model Name	8761NAC			
Cond. Resistance	1mΩ-52Ω			
Intermittence Cond. Resistance	1mΩ-52Ω			
Measuring Mode	4-wire			
Test Pin	64/128			
AC Output Voltage	100-700V			
DC Output Voltage	50-1000V			
Hipot Output Accuracy	±5%			
Hipot Measurement Accuracy	±5%			
Rated Output	5Vdc			
Hipot Measurement Time	0.01 sec-60 sec			
Wire Specifications	Maximum allowable capacitance 5µF			
	AC Hipot Leakage Current		0.01mA-5mA	
	DC Hipot Leakage Current		0.1μΑ-1000μΑ	
	DC Hipot Insulation Resistance		1ΜΩ-1.2GΩ	
	O/S, Intermittence O/S, Quick Intermittence open circuit		1κΩ-100κΩ	
	Resistance	Measurement Range	50mΩ-20MΩ	
Measurement Items and Measurement Range		Level Signal	0.5-3V	
	Conductance	Current Signal	10mA	
	Capacitance	Measurement Range	10pF-12μF	
		Frequency Signal	AUTO Gear (Optional) 48Hz/480Hz/4.8kHz/48kHz	
		Level Signal	0.3V-1.2V	
	Diode		0-6.8V	
	Single-Side Test		Able to do the Single-Side Test	
	O/S Terminal Judge		With this feature	
Advanced Functions	Programmable continuous test/Pin search/Auto-diagnosis			
Test Scan Mode	Auto, Manual, External Trigger			
Measurement Signal	Low Voltage Measurement Signal			
Built-in Storage	Number of test file up to 500 sets			
OS Positive and Negative Judgment Method	Learning netlist by four groups			
OS Voltage	Adjustment range 0.1V-4V			
OS Netlist Test Mode	Pattern/point-by-point scanning			
Panel	System/Rapid /Edit/Function			
Indicator	Pass/Fail HV LED red-green indicator lights/Screen Display/Sound			

General

Power Supply	Fixed Voltage 115/230 Vac ±10%		
	Frequency 60/50Hz		
Power Consumption	8761NAC (64)- 70VA, 8761NAC (128)- 70VA		
Interface	RS-232, USB Host, Print, Remote		
Operation	Manual, Auto, Remote Control		
Display	320*240 dot-matrix display		
Environment	Temperature: 15°C-35°C, Humidity: RH≤70%		
Dimension (W*H*D)	8761NAC (64)- 435×145×406mm, 8761NAC (128)- 435×145×406mm		
Weight	8761NAC (64)- 8.44kg, 8761NAC (128)- 9.3kg		